**Economic Development Winnipeg** 

# **WEEKLY ECONOMIC DIGEST**



### **ANALYSIS OF MANITOBA'S LABOUR MARKET**

SKILLS MISMATCHES FUEL LABOUR SHORTAGES

Chris Ferris, Senior Economist

#### **Bottom Line**

The Bank of Canada's Monetary Policy report for <u>October 2021</u>, noted two short-term effects on monthly inflation. We covered global supply chain disruptions last issue.

In this issue we cover **labour force skills mismatches** and **rising long-term unemployment – particularly among those 55+**. Different industry sectors have been affected differently and the pandemic has added to the unevenness of the effect.



Analysis - the Survey of Employment Payrolls and Hours (SEPH)

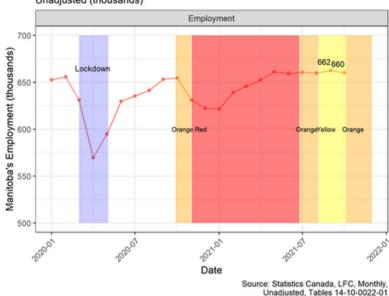
The <u>August 2021 Surveys of</u>
<u>Employment, Payrolls and hours,</u>
<u>and job vacancies</u> was released on
October 28, 2021. At a national level,
accommodation and food services
added 56,700 staff in August 2021.
This sector has the highest number
of vacant jobs, with an estimated
156,800 vacant positions open in
August. This sector's job vacancy
rate was 12.3% (nearly double the
next highest sector – arts,
entertainment, and recreation at
6.3%).

If no more positions were listed and hiring remained at the same pace, it would take nearly three months to clear this backlog of listed positions; Sep – Nov 2021. **Therefore we expect to see the job vacancy rate for accommodation and food services** to remain elevated through December 2021, but at a declining rate each month.

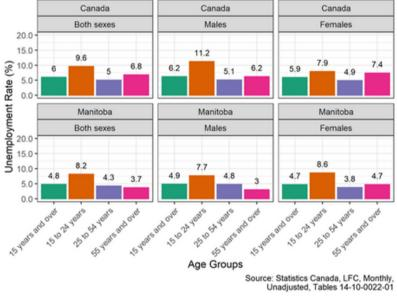
A variety of hiring techniques will be necessary to close the hiring gap. As noted in the <u>October</u> <u>2021 Labour Force Survey</u> report, this has not resulted in widespread wage increased in the sector, although there have been <u>reports</u> of signing bonuses, benefits and other perks to attract people to these occupations. There continue to be <u>reports</u> of people rethinking their relationship to work, particularly in sectors most affected by COVID-19.

The Manitoba job vacancy rate in August 2021 rose to 3.9%, while rising to 5.2% for Canada.

#### Manitoba's Employment Level Unadjusted (thousands)



2021-10 Unemployment Rate (%) by Geography, Sex and Age Group; Unadjusted (%)



**Labour Force Survey - October** 2021

The October 2021 Labour Force
Survey (LFS) was released
November 5. Manitoba's seasonally unadjusted employment rate dipped slightly to 660 thousand (from 662 thousand). Canada's employment level rose slightly to 19.2 million.

Manitoba's unemployment by gender and age group is lower that Canada in every category.

Seasonally adjusted unemployment among visible minority Canadians (8.1%) in the LFS October 2021 has been falling, but remains above that of the average unemployment rate (6.7%).

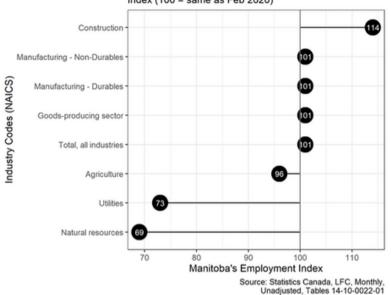
<u>Study</u>: Labour market impacts of COVID-19 on Indigenous people: Mar'20 to Aug'21

The following labour market statistics for off-reserve Indigenous
Canadians, for the three months ending August 2021:

- **Employment** has reached 57.7%, higher than it was pre-pandemic (56.2%).
- Unemployment was 11.6%, still above the pre-pandemic level of 10.3%.
- Labour force participation rate was 65.3%, above its pre-pandemic level (62.6%).

See the study for more details, released November 16, 2021.

### Manitoba's Goods Industries Employment Index (100 = same as Feb 2020)

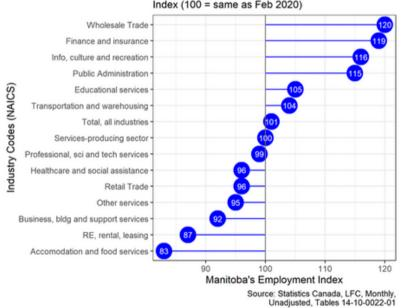


#### LFS by Industry

For goods-producing industries only construction employment is above its February 2020 level.

Utilities and natural resources employment remain down, but these sectors' employment declines are driven by longer-term structural or cyclical reasons.

### Manitoba's Service Industries Employment Index (100 = same as Feb 2020)



February 2020 level (these are primarily driven by COVID-19 and will take time to recover).

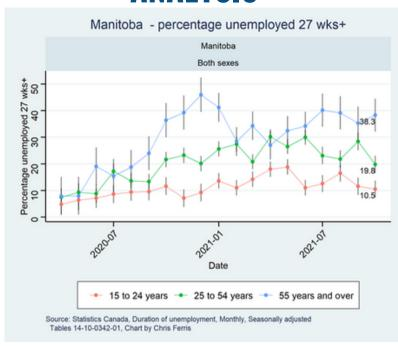
The wholesale trade, finance and insurance, information, culture and recreation, and public administration are all 15%+ above their Feb 2020 level.

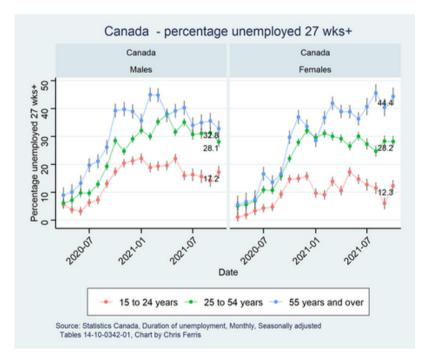
Real estate, rental and leasing

along with accommodation and

down more than 10% from their

foods services employment remain





#### Long-term unemployed

Long term unemployment in Manitoba remains particularly elevated for those aged 55+. /1 With tight labour markets, helping get these older workers back into the labour force will be part of the solution. While there are **reports** of elevated exits from the labour force for those 55+, the long-term unemployed are people aged 55+ trying to get rehired.

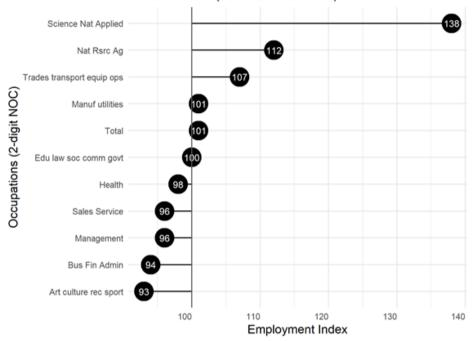
Several efforts are likely to help enable this group to get rehired and avoid dropping out of the workforce, including:

- Ensuring workplaces are viewed are as COVID-19 safe,
- Ensuring this cohort's grandchildren have sufficient childcare to reduce the need to take early retirement,
- offering retraining where needed to help people adapt to different requirements in their previous career track, or in adapting to a different career track.

Efforts like <u>Retrain Manitoba</u> will be helpful for staff of all ages to pick-up necessary skills.

<sup>/1</sup> At a Canadian level, this is broken out by gender. The share of those unemployed for 27 weeks+ or more out of all those who are unemployed is 38.1% for both genders. The share those unemployed for 27 weeks+ out of all unemployed for males 55+ is 32.8%, which is falling, while for women 55+ this share is rising (44.4%).

## Manitoba Employment Index by Occupation For 2021-10-01 (Feb 2020 level = 100)



Source: Statistics Canada, LFC by Occupation, Monthly, Not Seasonally adjusted, Table 14-10-0296-01

### **Employment by Occupations**

Occupations in the **Sciences** continue to surge in Manitoba, 38% above their Feb 2020 level. While **Natural Resources and Agriculture** is above its Feb'20, this is a highly seasonal industry. **Trades transport equipment and ops** is bouncing back from its pandemic decline. **Health occupations** have a long-term upward trend.

## **INQUIRIES AND CONTACTS**

If you require help accessing government programs, contact our YES! Winnipeg team through the **Help us help you form**.

General inquires: wpginfo@edwinnipeg.com

Marketing & communications inquiries:

marketingandbranding@edwinnipeg.com

